



PD SYSTEM BASICS







(PD stands for **P**upils with **D**isabilities)

The PD Data System is an online tool for the collection, verification and certification of Special Education data. The majority of the data displayed in the PD System is pulled from the Student Information Repository System (SIRS) data warehouse. Additionally, some data is entered directly into the System.



- In order to access the PD system, users must have a State Education Department Delegated Account System (SEDDAS) username and password. Information on SEDDAS can be found at http://www.p12.nysed.gov/seddas/seddashome.html.
- For the PD Data System, the entitlement is "PD System" and there are up to two specific level of access:

<u>PD Contact:</u> This delegation allows the user full access within the PD Data System. This user can see all data, drill down to student level data, enter data and certify reports within the system.

<u>CIO</u>: This delegation allows <u>read only</u> access to all forms within the PD Data System. This user can view all data and drill down for student level data. **They cannot enter data or certify reports.**

By default all Superintendents and Charter School Leaders will have "PD Contact" access, which entitles them to full access within the PD Data System and the ability to enter data and certify reports.





- VR-Verification Reports; any form beginning with a VR is reported through SIRS
- PD-forms that can only be entered directly in the PD Data System-(PD 6 and 8)
- SR-Self Review checklists that are entered directly into the PD System

portal.nysed.gov/abp

SEDDAS Password

NYSED Home

Portal Home

Reset Your Password

→ Log In



Application Business Portal

Portal Dashboard

★ My Applications

In order to view secure applications, you must be logged in. Please Log In to continue to your NYSED Business Portal Applications.

% Public Links

- > Approved Preschool Special Education Programs Site Search
- > Inventory of Registered Programs
- > Look Up Postal Zip Codes
- > NYSED Public web site
- > Professional License Online Verification Searches
- > SEDREF Query
- > Teacher Certification Help
- > TEACH Public Inquiry System

♣ Other Applications

- > Child Nutrition Knowledge Center (CN)
- > Impartial Hearing Reporting System (IHRS)
- > Rate Setting Unit (RSU)
- > System to Track and Account for Children (STAC)
- > Teacher's Certification (TEACH)
- > Teacher Access and Authorization

After Login



Application Business Portal

You are logged in as Lisa Zwerling.

★ My Applications

- PIRS Data Exchange (IDEx)
- ₱ Information and Reporting Services Portal (IRSP)
- New York State Student Identification System (NYSSIS)
- PD System

% Public Links

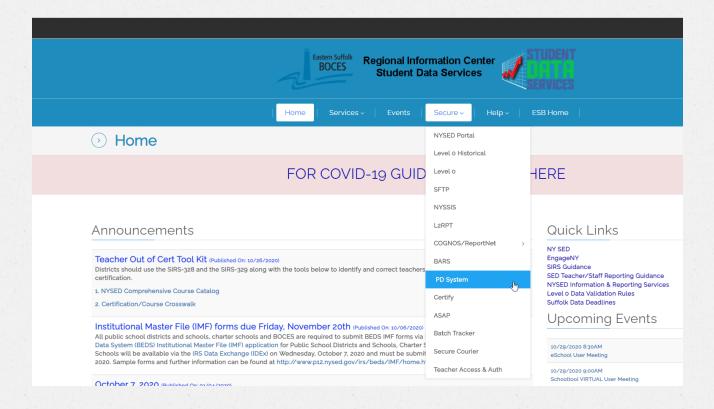
- Inventory of Registered Programs
- Look Up Postal Zip Codes
- NYSED Public web site
- N Professional License Online Verification Searches
- SEDREF Query
- Teacher Certification Help
- ◆ TEACH Public Inquiry System

♣ Other Applications

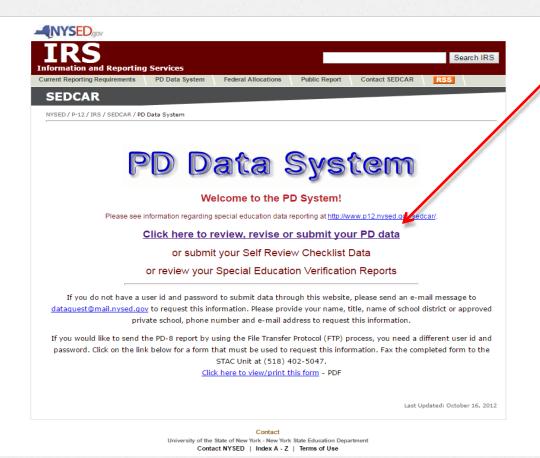
- Child Nutrition Knowledge Center (CN)
- Impartial Hearing Reporting System (IHRS)
- Rate Setting Unit (RSU)
- System to Track and Account for Children (STAC)
- ◆ Teacher's Certification (TEACH)
- Teacher Access and Authorization



datacentral.esboces.org



Home Page







PD Data System - lisa.zwerling RSS

2021-22 **∨** Home

Archive RIC Suffolk/Easter... **⊖** print

SIRS Refresh was last completed on: Mon Sep 19 02:49:39 EDT 2022

Enter School Name or SED Code

Messages:

The 2021-22 SIRS EOY refresh last completed on the time/date shown above.

In order to have a form refreshed after a due date (the VR13, VR15 and VR16) you must certify the data are inaccurate and send an email to datasupport@nysed.gov to request an appeal. You must have both the inaccurate certification and an approved appeal to be refreshed after a due date.

Please note the due dates as referenced on your dashboard below. They can also be found at: http://www.p12.nysed.gov/sedcar/forms/instructions/duedates2122.html

Certification buttons are disabled whenever a refresh is running to prevent inadvertent certifications of data while tables are being refreshed. Only the certifications that are required will appear on the dashboard.

For help on navigating through the PD Data System please click here.



PD Dashboard

This displays all forms for the current school year, their due date and certification status

PD Dashboard

2122 VR Forms									
Forms	Status	Due Date	Date Certified	Certification Status	Assurance Status	Appeal Received	Appeal Status		
VR1	complete	01/18/2022	01/13/2022	Accurate					
VR2	complete	01/18/2022	01/13/2022	Accurate					
VR3	complete	01/18/2022	01/13/2022	Accurate					
VR4	complete	01/18/2022	01/13/2022	Accurate					
VR5	complete	01/18/2022	01/13/2022	Accurate					
VR6	complete	01/18/2022	01/13/2022	Accurate					
VR7	No Certification Required		View						
VR8	complete	01/18/2022	01/13/2022	Accurate					
VR9	No Certification Required		View						
VR13	complete	08/01/2022	08/01/2022	Accurate					
VR14	complete	09/19/2022	08/01/2022	Accurate					

2122 PD Forms

Forms	Status	Due Date	Date Certified
PD6	complete	02/01/2022	01/27/2022
PD8	complete	09/09/2022	09/09/2022

2122 NR Forms

Forms	Discrepancy / Disproportionality Found	Self Review Action Required/Compliance Date	Self Review Due Date	
NR10	NO	None	N/A	
NR4A	NO	None	N/A	
NR4B	NO	None	N/A	
NR9	NO	None	N/A	
NRSD - Category	NO	None	N/A	
NRSD - Identification	NO	None	N/A	
NRSD - Placement	NO	None	N/A	
NRSD - Suspension	AT RISK	None	N/A	



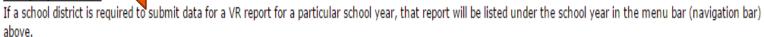
PD Dashboard

For more information on the verification reports, such as who is required to submit and what is needed for submission please visit:

http://www.p12.nysed.go
edcar/data.htm#sirs. Please also see the schedule of data submissions and resubmissions to know which indicator(s) each school district is required to submit.

<u>Verification of Data - Verification Button</u> The person named as the PD Contact Person in this data system has the responsibility to certify data in the PD system for each VR report. Therefore, only this person can see and use the PD System verification button ("Click here to confirm your data"). Once the verification has been completed, a message will appear at the bottom of the respective VR report indicating that the data has been verified. This message will be viewable by anyone who has an active access password for that school district.

Verifying Zero Data



A school district that is assigned to report data for a particular VR report for a particular year and has no data to report for that report, is still required to verify that "zero" data are accurate for that report. This verification lets the Department know you don't have any eligible students to report for that particular report; in other words, the zero data are accurate.

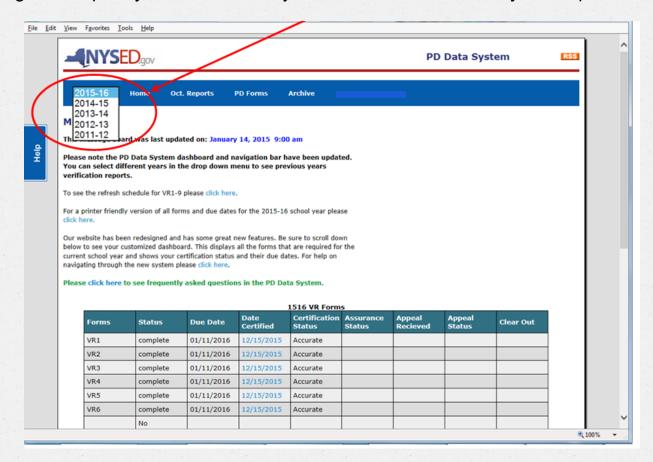
Logout | Contact Info | Help

COPYRIGHT © 2013 INFORMATION AND REPORTING SERVICES - SPECIAL EDUCATION ROOM 881 EBA THE STATE EDUCATION DEPARTMENT WASHINGTON AVENUE ALBANY, NEW YORK 12234



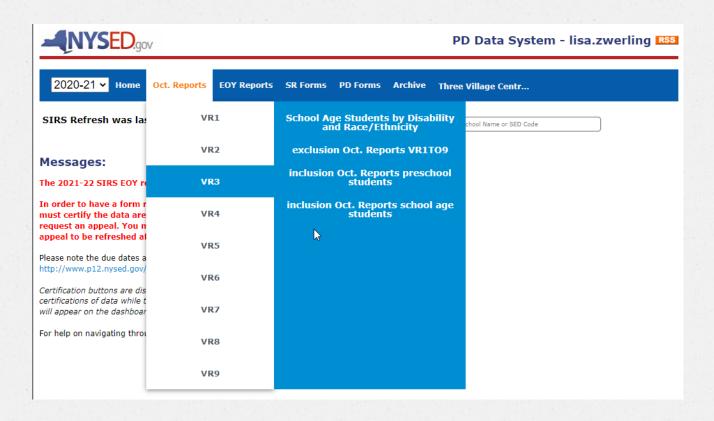
PD Dashboard

To navigate to a prior year's dashboard you can click on the school year drop down menu

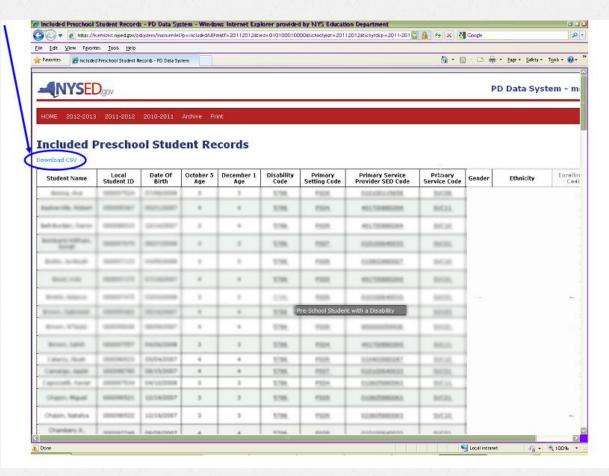




To navigate to a form you can use the navigation bar or the dashboard

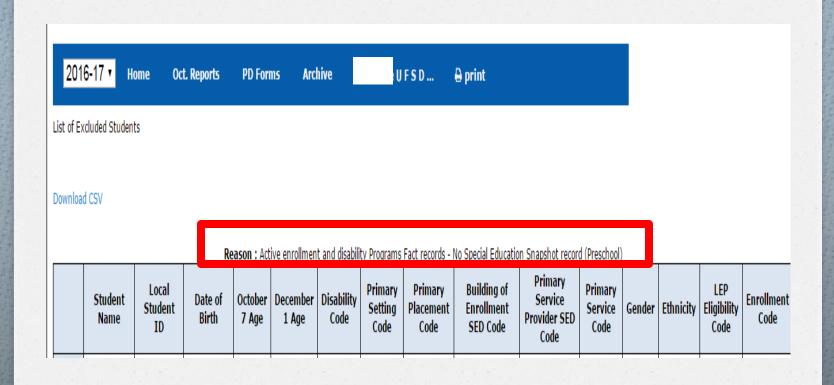


Included Students





Excluded Students

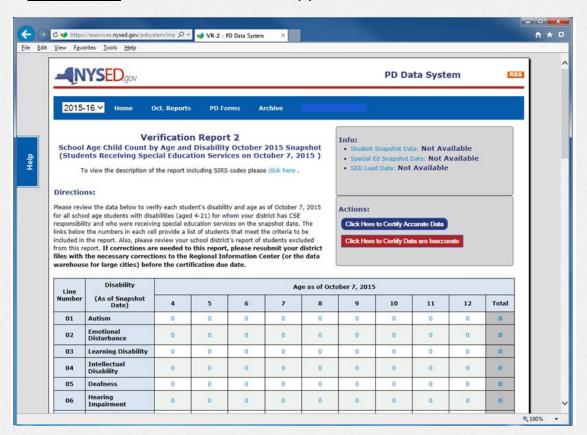




The certification buttons are at the top of the report.

The <u>accurate</u> certification button appears with the first refresh.

The <u>inaccurate</u> certification will not appear until after the last refresh.







Verification and Certification

- Verify the accuracy of the reports
- Certify by the deadline (PD Contact has the power!)
- O DO NOT CERTIFY UNTIL YOU ARE SURE

