


DATA FLOW

Overview of how data moves from District to NYSED



'A YEAR IN DATA PLANNING'





Progression of data by Level

District

•SMS •Special Ed Sys •HR Sys •Others

Level 0

•Web Based Application • Starting point of all NYSED Data

Level 1

•Suffolk RIC •Host Data Warehouse •Host Level 0 application



'A YEAR IN DATA **PLANNING'**

Level 2 •NYSED

•L2RPT

DISTRICT LEVEL

STUDENT MANAGEMENT SYSTEMS(SMS)

- Districts all use a SMS
 - **PowerSchool**
 - eSchool
 - Infinite Campus
 - SchoolTool
- Each SMS has its own screens and data codes
- ALL SMS's are able to export 'SIRS' Data
 - Data Extracts export from your system in .CSV files
 - All SIRS data follows a set of templates
 - <u>eScholar Data Templates</u>







SCHOOLTOOL



ClearTrack²⁰⁰

Frontline education...



DISTRICT LEVEL

SPECIAL ED. SYSTEMS

- All districts use one of the following
 - Frontline/IEP Direct
 - Clear Track
- Both systems are able to produce NY
 - **State Extracts**
 - **BEDS Day Snapshot**
 - End of Year Snapshot
 - Special Ed Events
 - **Program Fact**

DISTRICT LEVEL

HUMAN RESOURCES SYSTEMS

- All districts use one of the following
 - WinCap
 - Nvision
- Both systems are able to produce NY State Extracts
 - Staff Snapshot
 - Staff Assignment
 - Staff Tenure
 - Staff Attendance





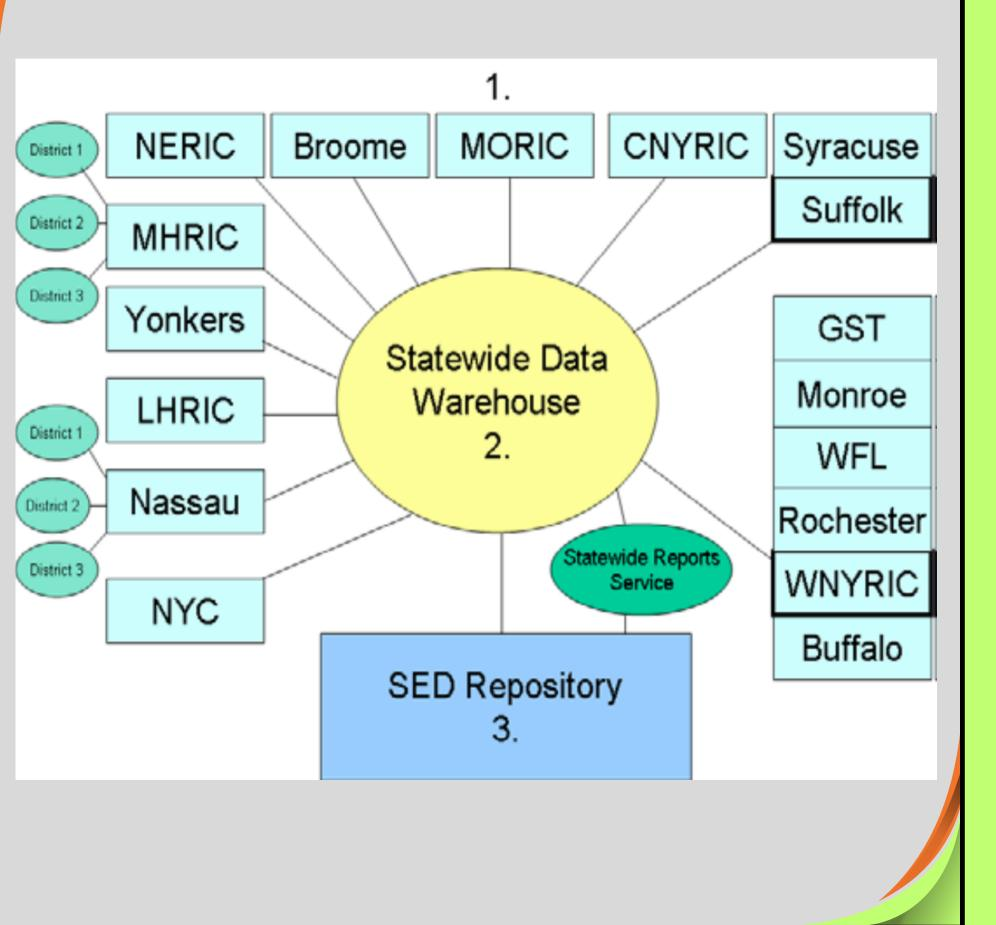




DISTRICT LEVEL

OTHER DATA SYSTEMS

- APPR Systems
- Food Service System
- Transportation System



LEVEL 1

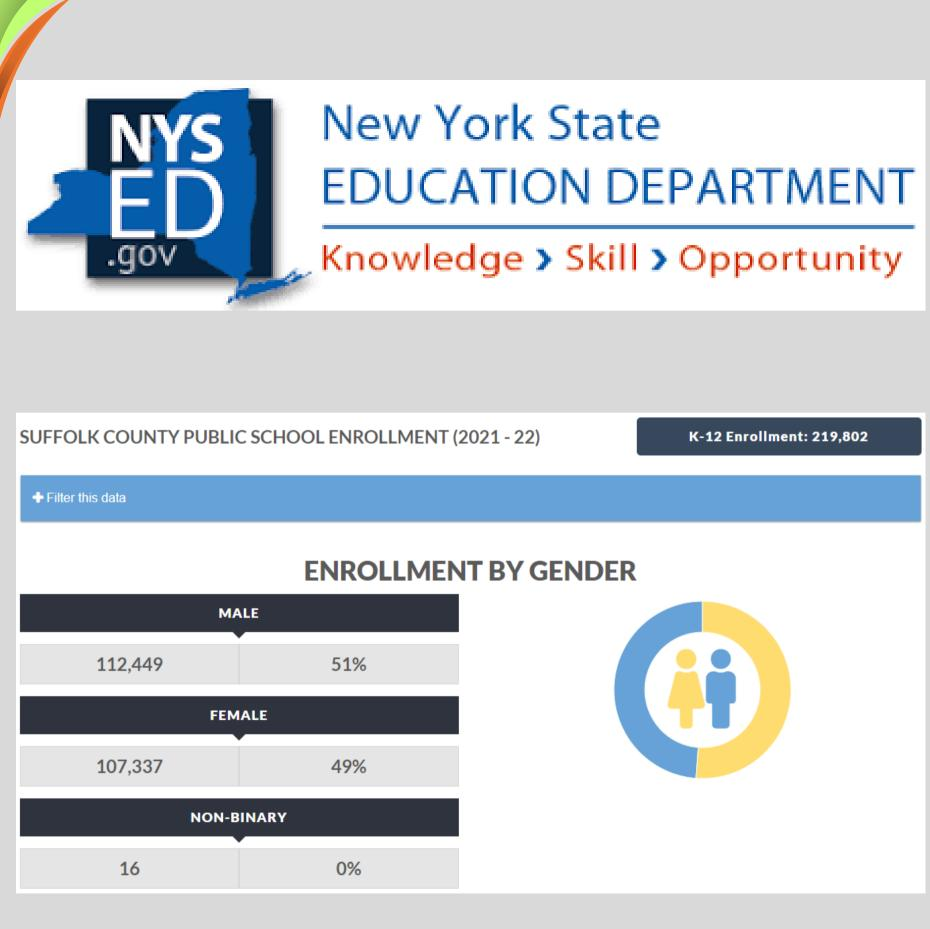
THE REGIONAL INFORMATION CENTER

- NYSED established 12 Regional Information Centers (RICS) to assist districts in data submission
- The Suffolk RIC hosts data for districts in
 - Eastern & Western Suffolk County, The City of
 - Syracuse, and almost 500 religious and nonpublic schools
- Our center is the main point of contact for all
 - NYS Data Reporting, Special Ed Data
 - **Reporting, NYS 3-8 Exam sheets and scanning,**
 - **Regents Exam sheets and ASAP**
- The RIC hosts Level 0, Level 1 Reporting

LEVEL 2

NYSED

- Data that makes it to L2RPT are the main source of data NYSED considers when making decisions about your district
 - Your NYS School Report Card is derived from Level 2 data
 - Foundation Aid
 - Title I & Title III Funding
 - Food Benefits for your neediest students



From District Systems to Level O

Student Information Repository System (SIRS)

Extracts are pulled from local systems (Student) Management System, Special Ed. System, Lunch System) and uploaded to Level 0



• Level 0 is a web-based application hosted by the **Regional Information Centers** (RICs) around the state.

 Level 0 provides LEAs with the ability to enter (or load) and validate data against New York State (NYS) data collection formatting and business rules.

• Level 0 is the first quality control check point for your data

 Errors in Level 0 must be resolved before the data will move on

From Level 0 to Level 1

Student Information Repository System (SIRS)

the **RICs** The district must correct all Level 0 errors and "Lock" the data. At a prescribed time depending on the RIC, locked data is then exported from Level 0 to Level 1 • Level 1 repositories include, at a minimum, all the data elements for State reporting requirements • Level 1 repositories may also include additional data elements to meet local or regional needs, Level 0 including data collected for local Level data analysis and reporting (state assessments)

• Level 1 is a series of regional repositories hosted by many of

From Level 1 to Level 2

Verification of data takes place at this level

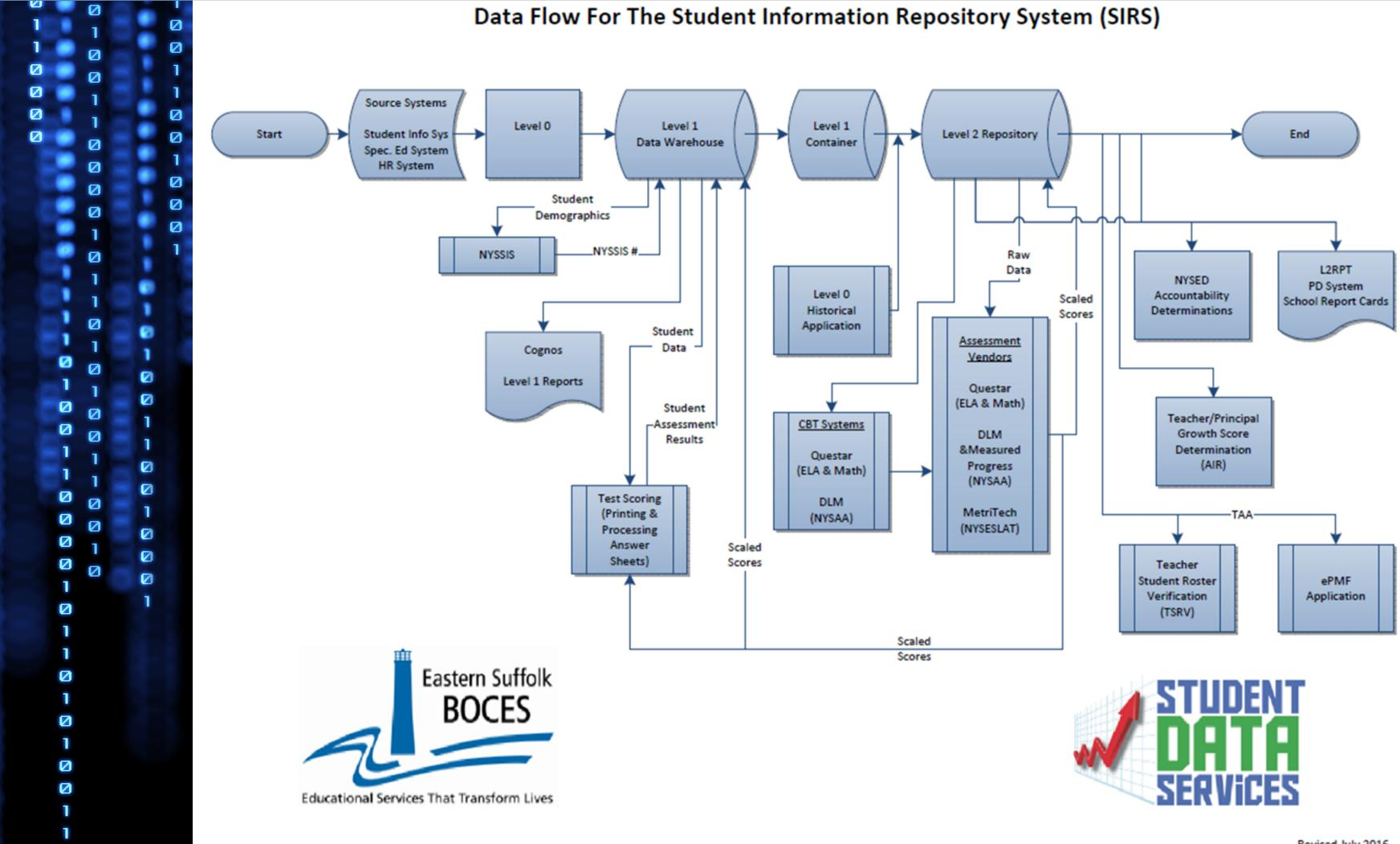
Student Information Repository System (SIRS) -

Level 1 repositories prepare and combine data for submission to the Level 2 repository

 Level 1

Level 2 provides data for many purposes including, but not limited to:

- Developing The New York State School Report Card; determining the accountability status of public and charter schools and districts
- Reporting Institutional Master File (IMF) and Personnel Master File (PMF)
- Determining teacher and principal accountability
- Linking student data with those of teachers and principals
- Meeting federal reporting requirements



Ø

Ø

0

Ø

Ø

0

2

0

Ø

0

ø١

Ø

Ø

Ø

Ø

Ø

Ø

Δ

Ν

Ν

Ø

Ø

Ø

Ø

Ø

Ø

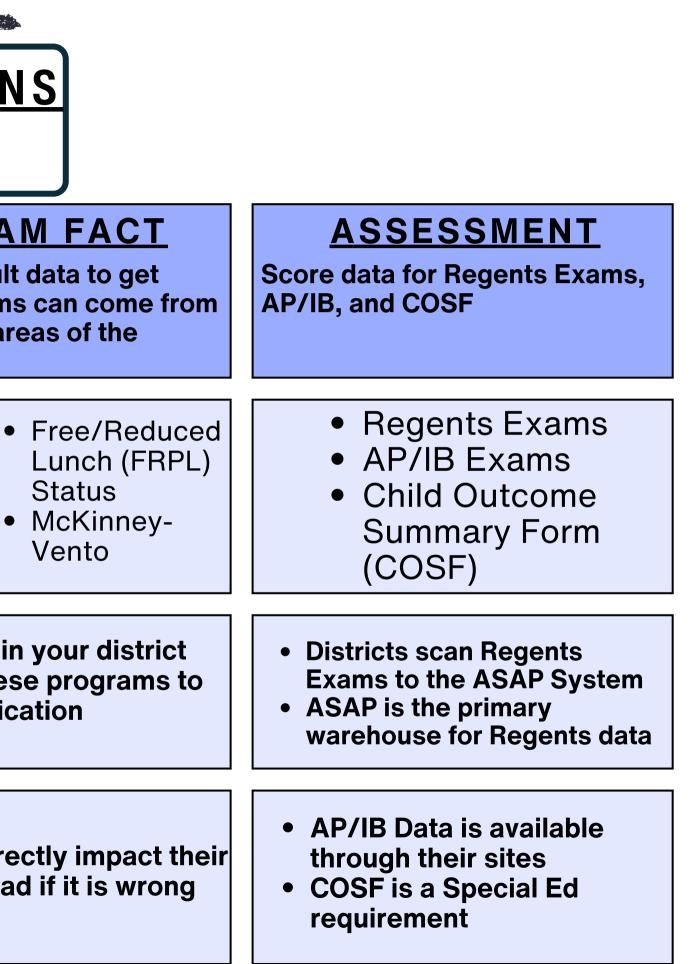
Ø

Ø

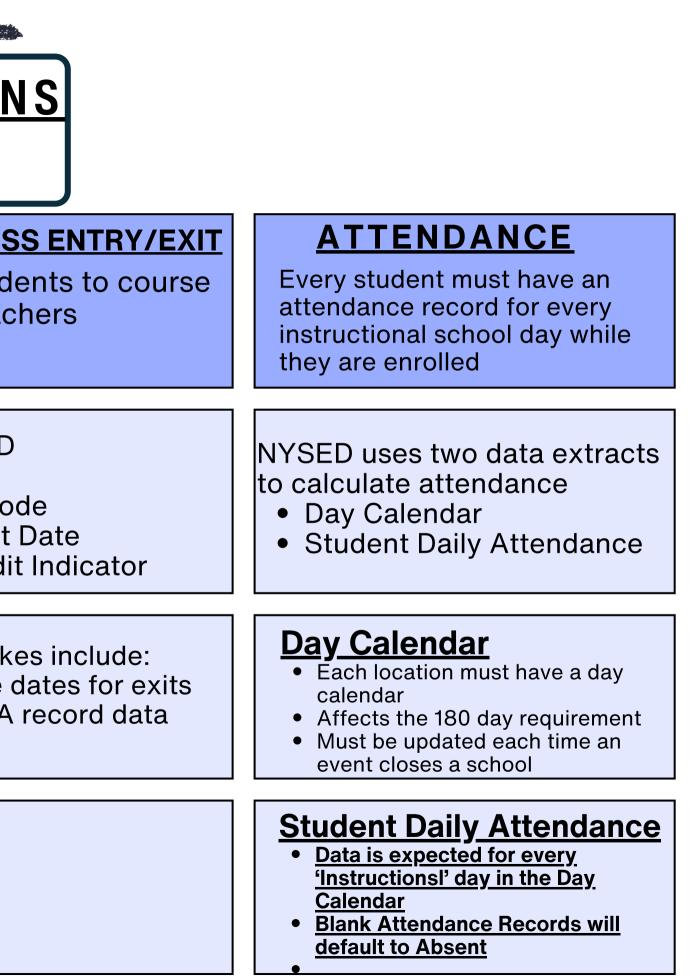
Ø

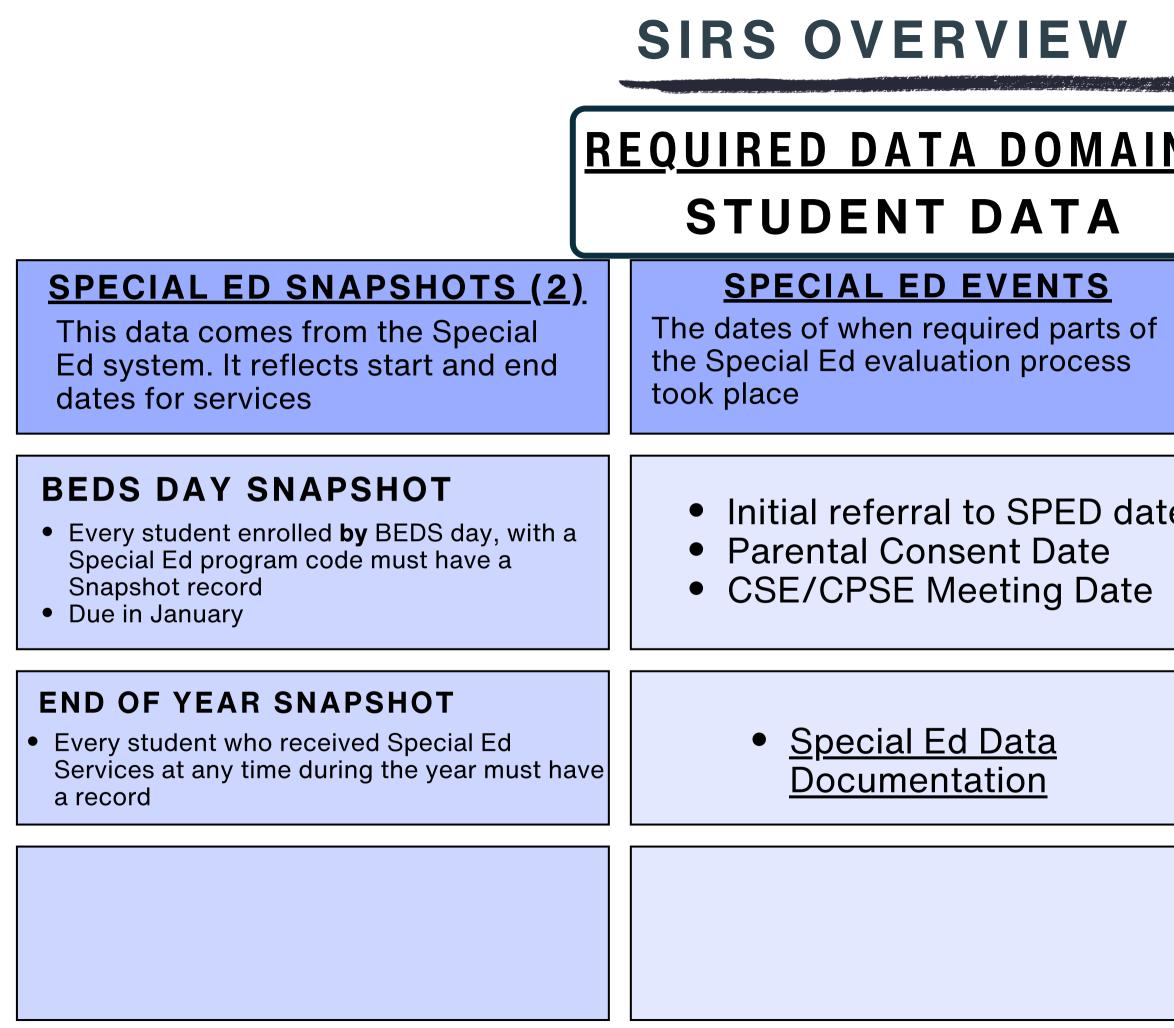
Ø

	SIRS OVERVIEW	
	REQUIRED DATA DOMAIN STUDENT DATA	
DEMOGRAPHICS Demographic information 'AKA Student Lite' is the foundation for all student records	ENROLLMENT Enrollment should show any instances where a student was enrolled or exited	PROGRA The most difficult correct. Programs many different are district
 ID # Name Address Guardian Graduation Info Race 	 Entry Date Entry Code Exit Date Exit Code 	 ENL Status IEP/504 Disability Record
No data can move without this information	Districts should carefully examine their exit procedures regarding the incorrect use of the 391 "20 Day Drop" code	Find the people in who oversee thes assist with verifica
Be sure your registration process is able to capture this information correctly	If a student returns after being dropped, the 391 should be removed	This data will direction funding/work load



	SIRS OVERVIEW REQUIRED DATA DOMAIN STUDENT DATA	
COURSE Course matches local courses to their NYS approved counterpart.	COURSE/INSTRUCTOR ASSIGNMENT CIA links teachers to their course & section	SCEE links stude sections & Teach
 Course ID Course Name Location State Course Code 	 Staff Name TEACH ID Start/End Date Primary Instructor Codes 	 Student ID Location Course Cod Entry/Exit D Dual Credit
Districts should use the <u>NYS</u> <u>Comprehensive Course Catalog</u> <u>Workbook</u> when creating new courses	 Location Course Code Section Delivery Method 	Common mistake • Using future da • Incorrect CIA r
Course data directly affects whether a teacher will be in or out of certification	Common mistakes include: • Wrong/Missing TEACH ID • Wrong Section Num. • Missing Teacher in Staff Snapshot	

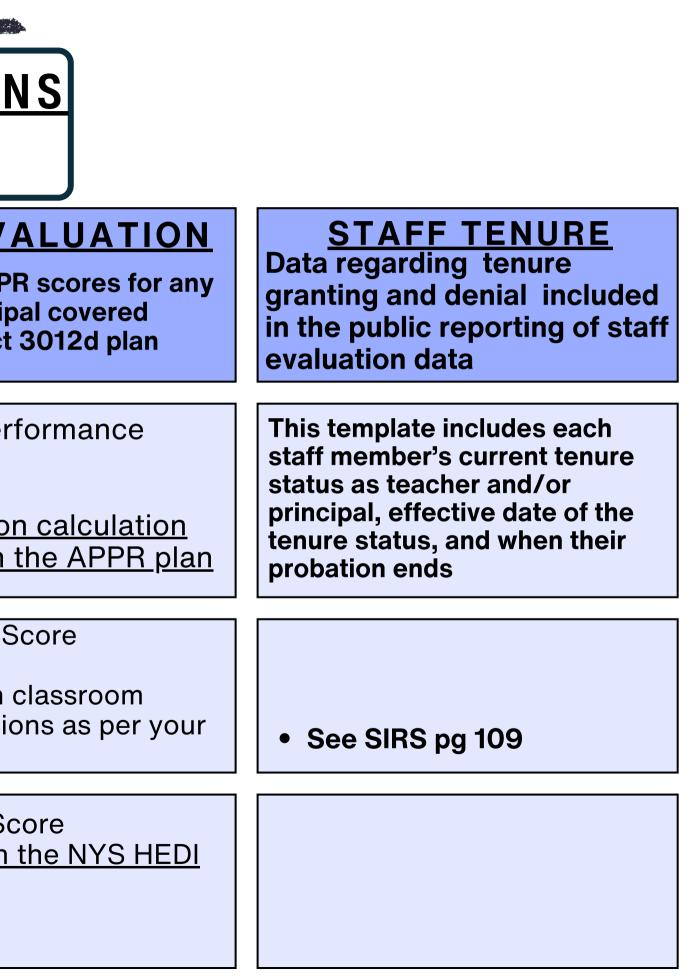




NS	
	STUDENT DIGITAL RESOURCES Districts are required to use the NYSED approved questions to survey their students each year
e	Link to NYSED Digital Survey Information

	SIRS OVERVIEW	
	REQUIRED DAT STAFF	
STAFF SNAPSHOT Every certificated staff member should have a snapshot record	STAFF ASSIGNMENT All Non-Teaching certificated staff should have a Staff Assignment entry	STAFF EVA Reporting of APPR teacher or principa under the district 3
 TEACH ID # Name Location DOB Years of Service FTE Race Gender Email Address Hire Date Education Level 	 Teach ID Name Location Assignment Code 	 Student Perference O-20 Based on listed in t
Teachers missing a snapshot record will create errors for for any linked student/course data	Assignment Codes can be found on Page 181 of the SIRS Manual	 Observation So 0-4 Based on c Observatio plan
	Nurses, Guidance Counselors, Speech Path, Psychologist, Social Worker, and any other District Admins with a TEACH ID	 Composite Sco Based on t <u>Rubric</u>

 \wedge \vee = \wedge \vee = \vee \vee



ACRONYMS



ACRONYMS



Acronyms

Subscribe to receive news and updates from the New York State Education Department.

4 New York State Education Department

Glossary of Education Data Acronyms

Frequently Used Data Acronyms

